

C.A 1954









HIGH-PERFORMANCE & USER-FRIENDLY

THE Diacam 2 C.A FAST & EFFECTIVE

Slide-down protective cover:

comfortable to use, no losses, no scratches.

Laser pointer & focusfree with 28° x 38° field of view

The image is automatically clear whatever the distance to the target.



Integration of your voice comments (details, measuring conditions, etc.) directly on the image.



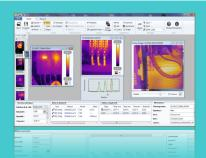
With the tripod insert under the camera or simply placed on a table, the camera does not move.



Even simpler and more user-friendly thanks to:

- its exceptional 9-hour battery life
- an emissivity table which can be enhanced as required
- the possibility of renaming the images and thermograms by site
- recording and storage in memory of the configurations for each application (building, electrical cabinet, etc.)

CAmReport®, the software for analysing the thermograms



This comprehensive software offers all the functions you need for reliable analysis of your measurement results

- Cursors (automatic display of the temperature at the point selected)
- Thermal profile (automatic display of the Min/Max/Avg temperatures of the line)
- A square or circle for analysing areas
- Result tables quickly and automatically display all the information/tools for analysing the thermogram
- Polygons and polylines to analyse certain areas of the thermogram in greater detail
- Standard emissivity table which can be enhanced by the user



1954 CAMERA:

Wide 2.8-inch screen with automatic or manual brightness control

For greater comfort and a longer battery life, the brightness of the display adapts to the ambient lighting conditions.

Contextual help

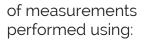
For simple, error-free use.

Quick start-up

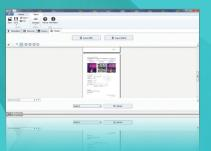
The camera is operational after just a few seconds.

Excellent grip & handling

Simultaneous recovery via Bluetooth



- multimeters or clamp meters (current, etc.)
- thermometers, thermohygrometer (ambient temperature, humidity, dew point, etc.)



Reports are generated automatically on the basis of several available templates.

They can be exported in Word or PDF format. This makes them simpler to print and archive

APPLICATIONS

ndustrial maintenance

For electrical maintenance, before a fault occurs, thus avoiding the substantial cost of halting production or carrying out extra repairs, the C.A 1954 detects electrical equipment malfunctions, and particularly abnormal overheating:

- · faulty electrical contacts
- unbalances
- · undersized components

For mechanical maintenance, the C.A 1954 is ideal, offering quick diagnostics through:

- detection of anomalies or malfunctions on internal components to prevent engine overheating
- verification and inspection of mechanical parts and assemblies to check for wear points, incorrect shaft alignment, lubrication problems, adjustment errors, etc.





Buildings & thermal inspections

The Diacam2 C.A 1954 is a powerful tool for analysing buildings, whether new or old. This thermal camera can be used to detect faults and irregularities such as:

- thermal bridges
- · insulation faults on the building envelope
- · draught-proofing (seepage)
- · presence of excessive humidity

The C.A 1954 can also be used to search for water leaks and locate embedded or blocked pipes.

The PLUS: when the isotherm is coupled with the dew-point value, you can detect areas at risk from mould.



Energy efficiency

Infrared thermography can be used to detect thermal losses and thus deduce any pointlessly high energy consumption. These losses represent potential savings.

The **PLUS**: recording of the ambient indoor or outdoor temperature **via Bluetooth**

DETECTOR

Dimensions	160 x 120	Se
Туре	UFPA microbolometer, 8 ~14 μm	Fr
Frequency	9 Hz	Di
Sensitivity (N.E.T.D)	80 mK @ 30 °C (0.08 °C @ 30 °C)	Sc

IMAGE DISPLAY

Settings	Automatic or manual adjustment of the min max for the palette	
Freezing of image	Animated or fixed image	
Display of the images	Multi-palette	
Screen	2.8 inches	

TEMPERATURE MEASUREMENT

Temperature range	-20 °C to +250 °C
Accuracy	±2 °C or ±2 % of reading

POWER SUPPLY

Туре	NiMH rechargeable batteries with low self-discharge	
Recharging method	External (charger supplied)	
Battery life	9 hrs (typical) / 50 % brightness and Bluetooth deactivated	

IMAGING PERFORMANCE

Thermal image	-20 °C to +250 °C	
Field of view	38° x 28°	
IFOV (spatial resolution)	4.1 mrad	
Focus	Fixed	
Minimum focal distance	30 cm	
Real image	Yes (320 x 240 pixels)	
Display mode	Thermal image, real image with automatic parallax compensation. Image merging available with PC software.	

ENVIRONMENTAL SPECIFICATIONS

ENVIRONMENTAL SPECIFICATIONS		
Operating temperature	-15 °C to +50 °C (-4 °F to +122 °F)	
Storage temperature range	-40 °C to +70 °C (-40 °F to +158 °F)	
Humidity	10 % to 95 %	
Compliance	EN 61326-1: 2006 / EN 61010-1 Ed. 2	
Resistance to falls	2 metres on all surfaces	
Shock resistance	25 G	
Vibration resistance	2 G	

ANALYTICAL FUNCTIONS

Measuring tools	1 manual cursor + 1 automatic detection + Min Max Avg on adjustable area + temperature profile + isotherm	
Parameter settings	Emissivity, environmental temperature, distance, relative humidity	
Voice comments	Yes, by Bluetooth (earpiece supplied)	
Connectivity	Environmental measurements: C.A 1821, C.A 1822, C.A 1823, C.A 1246, C.A 1227 Clamp meters: F407, F607 Multimeters: MTX 3292, MTX 3293	
Storage	On 2 GB micro SD card (approx. 4,000 images) Exchangeable up to 32 GB	
Image format	.bmp (thermal and real images saved simultaneously)	
Laser pointer	yes	

PHYSICAL SPECIFICATIONS

Weight / Dimensions	700g with rechargeable batteries / $225x125x83$ mm	
Ingress protection	IP 54	
Interfaces	 USB link and Mass Storage function. The product is then recognized as a USB key to simplify image transfers Bluetooth for connectivity with earpiece (voice comments) and Chauvin Arnoux® measuring instruments (C.A 1821, C.A 1822, C.A 1823, C.A 1246, C.A 1227, F407, F607) and Metrix® products (MTX 3292, MTX 3293) 	
Mounting on tripod	Yes, 1/4" insert on the camera	

GENERAL INFORMATION

GENERAL IN ORMATION	
Report generation software	Supplied as standard with automatic report generation in .pdf or .docx (Word) format / Compatible with W7, W8, W10, 32 & 64 Bits
Warranty	2 years



Standard state at delivery

C.A 1954 thermal camera delivered in a site-proof case with 4 NiMH batteries and battery charger, 1 micro SD HC card,

1 USB cable,

1 Bluetooth earpiece,

CAm Report® software on CD-Rom and user's manual

To order

C.A 1954	
DiaCAm2 thermal camera	P01651904
Battery charger	HX0053
Introduction to thermography	please contact us

FRANCE

Chauvin Arnoux 190, rue Championnet 75876 PARIS Cedex 18 Tel: +33 1 44 85 44 38 Fax: +33 1 46 27 95 59 export@chauvin-arnoux.fr www.chauvin-arnoux.com

UNITED KINGDOM

www.chauvin-arnoux.com

Chauvin Arnoux Ltd Unit 1 Nelson Ct, Flagship Sq, Shaw Cross Business Pk Dewsbury, West Yorkshire - WF12 7TH Tel: +44 1924 460 494 Fax: +44 1924 455 328 info@chauvin-arnoux.co.uk

Middle East

Chauvin Arnoux Middle East P.O. BOX 60-154 1241 2020 JAL EL DIB - LEBANON Tel: +961 1 890 425 Fax: +961 1 890 424 camie @chauvin-arnoux.com www.chauvin-arnoux.com

