

PEL 100 SERIES

Power and energy loggers, simultaneously



PEL100, the loggers for efficient consumption!

- Ideal for all types of electrical cabinets and Low Voltage installations
- Implementation without cutting off the main power supply
- Recording duration up to several months or years
- Breakdown of energy losses
- Characterization of electric motors

















For sustainable, economical buildings, improve your energy efficiency

In the context of a worldwide approach for protection of the environment, Europe has set itself the goal of reducing consumption by approximately 30% . Today, more than 50% of energy consumption occurs in the industrial sector and buildings. Optimization of energy consumption is therefore crucial to fulfil the regulatory requirements.

The **PEL100** models are power and energy measurement loggers for all electrical installations. The measurements are made by means of current sensors and voltage inputs. They can be used to view all the electrical parameters and take advantage of the measuring, energy metering and communication functions.

They offer users all the measurements needed to carry out successful energy efficiency projects and ensure supervision of the electrical distribution system.

The **PEL100** family of energy meters makes it easy to add metering and measuring points in electrical cabinets affected by strong integration constraints. They are magnetized, so they are easy to position in any electrical cabinet without causing any difficulties once the cabinet is closed. The monitoring performed by the **PEL100**s provides the recordings to be compared with the period of reference.



Monitoring and mapping of the consumption on a site

PEL100 loggers catch every detail of the electrical consumption in a factory, workshop, building, agency, etc. They can be used simultaneously for real-time monitoring and comparative, historical consumption analysis.

Use in networks & centralized consumption management

By setting up several **PEL100**s on a general electrical distribution system, for example, local authorities can control the different allocations of consumption, which is very practical for facilitating consumption management across a town district: street lighting network, lighting network for common areas, general single-phase distribution, three-phase distribution.

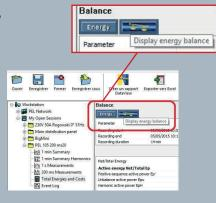
Measuring the savings

The recordings made with the **PEL100** measuring instruments are time/date-stamped. This makes it very simple to measure the gain achieved by comparing the recordings before and after modifications to an installation. The analysis of the recording made with the **PEL100**s before the modifications corresponds to the period of reference. Various operations such as maintenance or improvement of the electrical network or equipment can then be carried out. A correctly-positioned **PEL100** will help you quickly pinpoint the areas where work is required, without wasting any time. A period of monitoring will help to show whether the solutions applied are sufficient and above all to measure the savings achieved. The monitoring performed by the **PEL100**s provides the recordings to be compared with the period of reference.

PEL Transfer software

The PEL Transfer software can also provide a breakdown of the types of energy and their losses. Users have access to all the elements needed to establish the priority of their operations.

- Useful energy
- Active unbalance energy
- Active harmonic energy
- Non-active energy
- Reactive energy
- Distorting energy
- Apparent energy



APPLICATIONS

A nalogue measurements

The **PEL106** can be used to identify each of the dysfunctions by recording external parameters such as the pressure, temperature, torque, etc.

Via its Bluetooth wireless link, it communicates with remote L452 dataloggers. The **PEL106**'s recording function can integrate up to 2 \times 4 analogue channels. The analogue channels complement the voltage, current and power measurements.

Energy consumption of a motor, transformer station, etc.

When used with remote L452 loggers, the **PEL106** records analogue measurements (external parameters, up to 2 x 4 channels) such as the temperature, pressure, motor torque, etc. It can also be used to analyse a temperature-affected motor, for example, or electrical transformer station.

Renewable energy

The **PEL106**'s analogue measurement function offers the possibility of linking electricity generation to a wind speed or a hydro-electric current to a flow-rate.

It meets the requirements of the applications in the renewable energies sector, such as metering the energy linked to the strength of the wind, for example.

The **PEL106** accurately measures the energy efficiency of wind turbines, which depend on the wind speed, or hydro-electric dams, which depend on the water flow-rate, etc.



Advantages of the ANDROID application

Users can view the measurement results in real time on their ANDROID devices. The application is multilingual.

A software sensor developed by Chauvin Arnoux can be used to characterize electric motors: rotation speed, efficiency, motor torque, etc. The software sensor can be accessed with a smartphone or tablet via

the PEL100 wANDROID application.

Available for download free of charge.







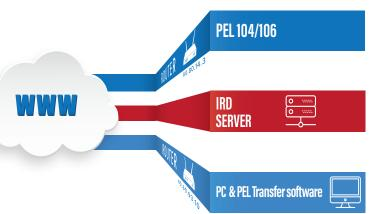
ULTRA-COMI

ALL THE PEL 100 MODELS ARE EQUIPPED WITH MULTIPLE COMMUNICATION MODES: ETHERNET AND USB PORTS, AS

The **PEL104** and PEL106 also offer **Wifi** communication and **3G/GPRS**. The **3G/GPRS** mode allows users to insert a SIM card in the PEL for remote co automatically receive an email for real-time notifications.

RD Server

By positioning **PEL100**s on the different electrical feeders, it is possible and even simple to size the relative weight of each line in terms of overall consumption, define a load profile for the installation and thus determine the priorities for the improvements to be made. When access to the **PEL100** is complex because of the protective systems on today's IT systems, and when you're far from the logger, our solution lets you view the measurements remotely, via internet, without endangering the existing protective IT systems.







The **PEL104** and **PEL106** are equipped with a Wifi interface. This means they are accessible from any PC by means of the PEL Transfer software. The **PEL104** and **PEL106** can be configured as a Wifi access point operating on the 2.4 GHz radio frequency band, allowing you to monitor the measurements in real time with a PC, smartphone, tablet, ...

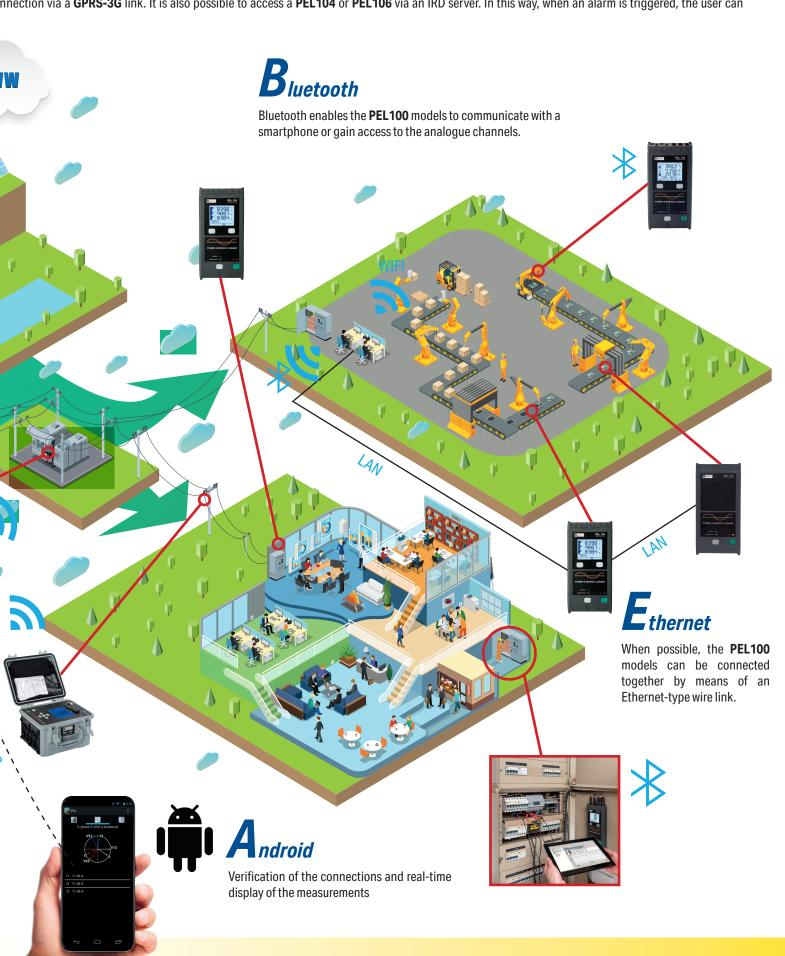
GPRS

As measurement campaigns are usually spread over a period of several days or weeks, it is important to check that the measurements are proceeding correctly. With their SIM card, the **PEL104** and **PEL106** communicate remotely, saving you time because you no longer have to go from one logger to the next to check each one. This makes it easy to recover the 10-minute consumption data on an electrical feeder.

MUNICATING

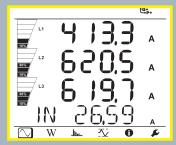
WELL AS BLUETOOTH.

nnection via a GPRS-3G link. It is also possible to access a PEL104 or PEL106 via an IRD server. In this way, when an alarm is triggered, the user can









Current



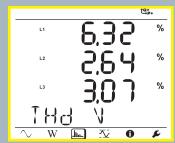
Phase



Total energy



Partial energy




THD

V easurements & functions

The PEL100 power and energy loggers perform the following measurements:

- RMS and DC measurements with 128 samples/cycle simultaneously on each phase
- AC and/or DC voltages up to 1,000 V
- Analogue measurements
- Measurements on motors
- Self-powering via the phase
- Current up to 10 kA AC or 5 kA DC (depending on the current sensor).
- The PEL100 models offer a wider measurement range by using voltage and current ratios (up to 650,000 V / 25,000 A)
- Power values from 10 W/var/VA to 10 GW/Gvar/GVA
- Energy values up to 4 EWh / 4 EVAh / 4 Evarh & total energy (4 quadrants)
- Breakdown of energy losses
- Characterization of electric motors
- Phase data: $\cos \varphi$, $\tan \Phi$, power factor (PF)
- Crest factor
- THD calculation for currents and voltages
- Harmonics up to the 50th order for currents and voltages
- DC, 50 Hz, 60 Hz and 400 Hz measurements
- Recording of the measurements and calculation results on the SD card
- Automatic recognition of the type of sensors connected
- Numerous network types supported: split-phase, three-phase with or without neutral, etc.
- Communications: USB, Bluetooth, Ethernet, Wifi, GSM 3G, GPRS
- Software for data transfer, real-time communication with a PC and report generation

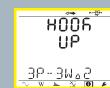


Phase

Configure your preferred communication mode directly in the instrument.














PEL Transfer software

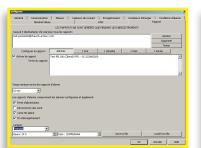
This application software lets you:

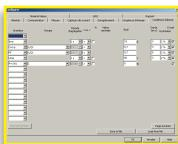
- Configure the PEL100
- Check the connections before starting to record
- Download the measurements recorded in the PEL100
- View the various measurement results and analyses

With the comprehensive DataView® processing software, it is also possible to create certified or customized reports.

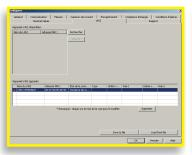
In this way, DataView® helps you to generate your energy consumption reports more easily.

Our PEL Transfer software performs mathematical processing on the power measurement campaigns and automatically breaks down all the losses detected.

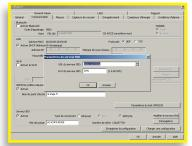








Configuration of L452 loggers



Configuration of IRD Server

Current sensors compatible with the PEL 100 models















Model	MN93	MN 93A	MA194-250 MA194-350 MA194-1000	E3N	PAC93	A193-450	A193-800	C193	J93	MA196-350	A196-610
Measurement range	500 mA to 200 Aac	0,005 Aac to 100 Aac	200mA to 10ĸAaC	50 mA to 10 AAC/DC 100 mA to 100 AAC/DC	1 A to 1000 Aac 1 A to 1300 Adc	200 mA to 10 kAac	200 mA to 10 kAac	1 A to 1000 Aac	50 A to 3500 Aac 50 A to 5000 Adc	100 mA to 10 KAac	100 mA to 10 kAac
Clamping Ø / length	20 mm	20 mm	Ø 250 / 350 / 1000 mm	11.8 mm	1 x Ø 39 mm 2 x Ø 25 mm	Ø 140 mm / 450 mm	Ø Ø 70/250 mm / 800 mm	52 mm	72 mm	Ø 100 mm / 350 mm	Ø190mm/ 610mm
IEC 61010		CAT III / CAT IV	1000V CATIII / 600V CATIV	600 V CAT III / 300 V CAT IV	600 V CAT III / 300 V CAT IV		CAT III / CAT IV	600 V CAT IV	600 V CAT III / 1000 V CAT IV	1000 V CAT III / 600 V CAT IV	1000 V CAT III / 600 V CAT IV

SPECIFICATIONS

<i>l</i> lodels	PEL102	PEL103	PEL104	PEL106		
Display	None	None With triple digital display				
Types of installations	Single-phase, split-phase, three-phase with or without neutral, and many other specific configurations					
Number of channels	e inputs, 3 current inputs (calculated neutral	4 voltage inputs, 4 current input				
easurements						
Networkfrequency	DC, 50 Hz, 60 Hz and 400 Hz					
Voltage (measurement ranges / best accuracy)	10.00 -1,000 Vac/dc					
Current (depending on sensors) (measurement ranges / best accuracy)						
alculated measurements						
Ratio	Up to 650,000 V / up to 25,000 A					
Power						
Energy	Up to 4 EWh / 4 EVAh / 4 Evarh (E = 1018)					
Phase	cos φ, tan Φ, PF					
Harmonics	Harmonics THD					
dditional functions						
Phase sequence	Yes					
Min / Max	Yes					
Mounting		Magnet				
ecording						
Sampling / Acquisition interval / Aggregation				- from 1 min to 60 min		
Memory		SD card, 8 GB (SD-HC card up to 32 GB)				
Communication	Ethernet, Bluetooth and USB Ethernet, Bluetoo		th, USB, Wifi and GPRS			
Power supply	110 V - 250 V (+10 %, -15 %) @ 50-60 Hz & 400 Hz		Power supply via the phase 1,000 V AC/DC			
Safety	IEC 61010 600 V CA T IV and 1 000 V CA T III			IEC 61010 1000 V CAT IV		
echanical specifications						
Dimensions		256 x 125 x 37 mm without sensor		245 x 270 180 mm		
Weight	900 g	950 g	900 g	<3400 g		
Casing		IP54		IP67		

STATE AT DELIVERY:

PEL102 or PEL103 delivered with:

1 carrying bag, 4 measurement cables (straight-banana/straight-banana 3 m long - black), 4 crocodile clips (black), 1 set of plugs (for the extremities of the cables and current sensors), 1 mains cable, 1 x 8 GB SD card, 1 USB cable, 1 SD – USB adapter, PC software (PEL Transfer), 1 user's manual (on CD), 1 safety datasheet, 1 quick start guide.

PEL104 with:

1 carrying bag, 4 voltage cables, 4 crocodile clips, PC software (PEL Transfer), 1 set of rings/inserts, 1 x 600 V mains adapter, 1 SD card, 1 SD - USB adapter, 1 USB cable, 1 user's manual in multiple languages, 1 quick start guide.

PEL106 with:

1 bag for the accessories, 5 x IP67 voltage cables, 5 lockable crocodile clips, 1 set of rings/inserts, PC software (PEL Transfer), 1 SD card, 1 SD -USB adapter, 1 USB cable, 1 user's manual in multiple languages, 1 quick start guide.

L452 logger





ACCESSORIES:

C193 clamp MN93 clamp MN93A clamp E3N clamp E3N adapter PAC93 clamp J93 clamp AmpFlex® A193-450 mm clamp AmpFlex® A193-800 mm clamp	P01120425B P01120434B P01120043A P01102081 P01120079B P01120110 P01120556B
AmpFlex® A196-610 mm clamp, IP67	
MiniFlex® MA194-Ø 70/250 mm	
MiniFlex® MA194-Ø 300/1.000 mm	P01120594
MiniFlex® MA196-350 mm clamp, IP67	
Mains power cable	P01295174
PEL100 mains adapter	
Set of plugs/rings	
5 A adapter	P01101959
DataVIEW® software	

REFERENCES TO ORDER:

PEL102 without current sensors	P01157152
PEL103 without current sensors	P01157153
PEL104 without current sensors	P01157154
PEL106 without current sensors	P01157165

FRANCE Chauvin Arnoux 12.16 ruo Sarah Porr

12-16 rue Sarah Bernhardt 92600 Asnières-sur-Seine Tel: +33 1 44 85 44 38 Fax: +33 1 46 27 95 59 export@chauvin-arnoux.fr www.chauvin-arnoux.com

UNITED KINGDOM Chauvin Arnoux Ltd

Unit 1 Nelson Ct, Flagship Sq, Shaw Cross Business Pk Dewsbury, West Yorkshire - WF12 7TH Tel: +44 1924 460 494 Fax: +44 1924 455 328 info@chauvin-arnoux.co.uk www.chauvin-arnoux.com

Middle East Chauvin Arnoux Middle East P.O. BOX 60-154

P.O. BOX 60-154 1241 2020 JAL EL DIB - LEBANON Tel: +961 1 890 425 Fax: +961 1 890 424 camie@chauvin-arnoux.com www.chauvin-arnoux.com

